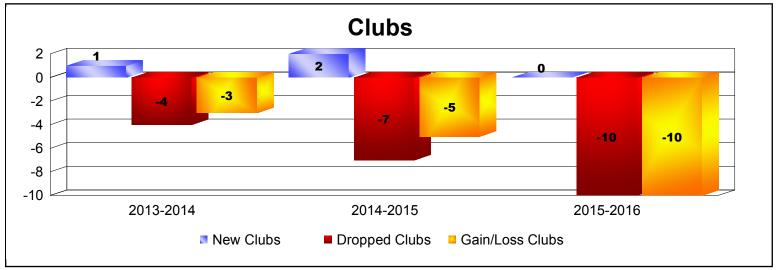
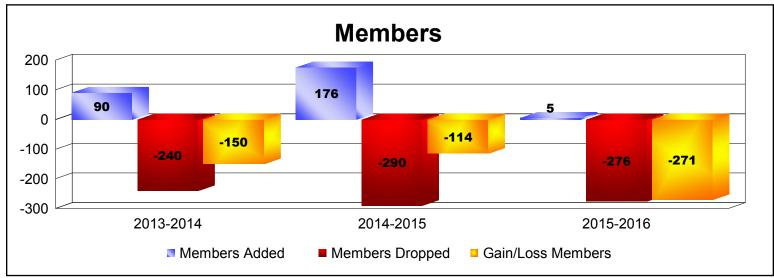
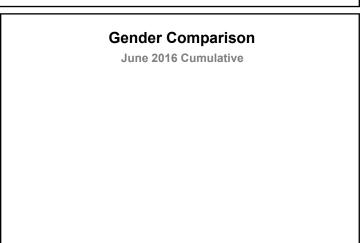
**Disbanded Districts**As of June 2016 Cumulative

| Year      | New<br>Clubs | Dropped<br>Clubs | Gain/<br>Loss<br>Clubs | New<br>Members | Charter<br>Members | Reinstate<br>Members | Transfer<br>Members | Total<br>Member<br>Added | Total<br>Members<br>Dropped | Gain/<br>Loss<br>Members |
|-----------|--------------|------------------|------------------------|----------------|--------------------|----------------------|---------------------|--------------------------|-----------------------------|--------------------------|
| 2013-2014 | 1            | -4               | -3                     | 30             | 34                 | 26                   | 0                   | 90                       | -240                        | -150                     |
| 2014-2015 | 2            | -7               | -5                     | 67             | 81                 | 28                   | 0                   | 176                      | -290                        | -114                     |
| 2015-2016 | 0            | -10              | -10                    | 5              | 0                  | 0                    | 0                   | 5                        | -276                        | -271                     |
| Average   | 1            | -7               | -6                     | 34             | 38                 | 18                   | 0                   | 90                       | -269                        | -178                     |









MBR0065 Page 1 of 1 8/27/2018 9:24:51AM